

MOBILE BANKING

One stop digital solution to cater all financial and banking needs of BOP customers





SETTING UP THE APP




Android User?

Visit Google Play Store

Type DigiBOP in Search

Download the app and open once its ready!





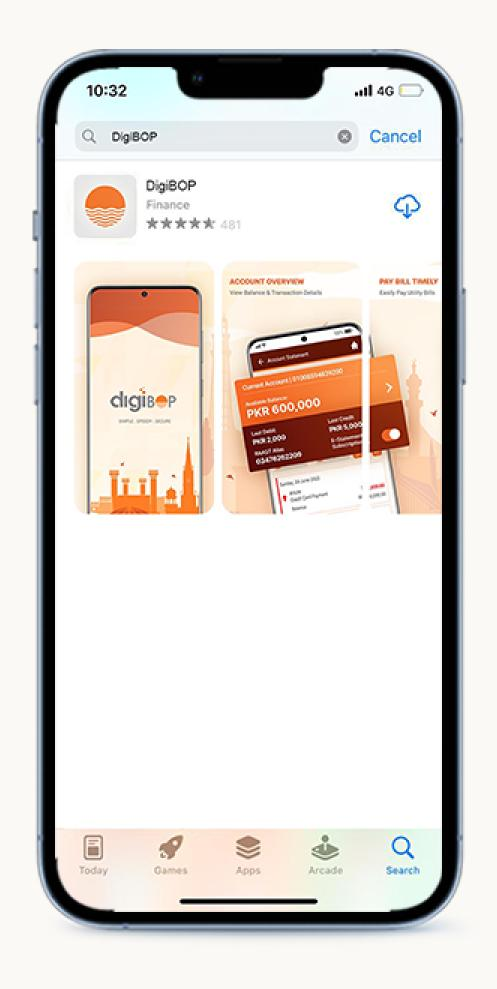
IPhone User?

Visit apple App Store

Type DigiBOP in Search

Download the app and open once its ready!





REGISTER OR LOGIN?

You can register or login to DigiBOP Mobile App depending upon if you are new user or existing BOP Mobile Banking user.

OPTION 1

Not a BOP Mobile Banking User?

REGISTER ON



OPTION 2

BOP Mobile Banking User?

MIGRATE TO



OPTION 3

Internet Banking User?

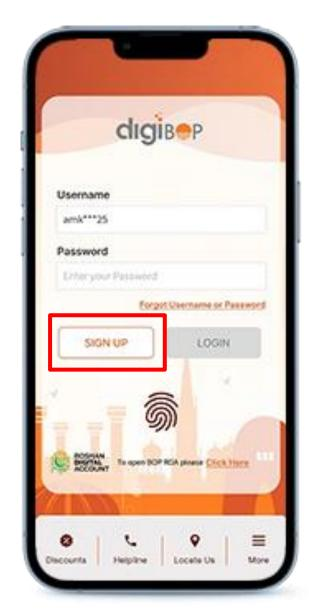
LOGIN TO







REGISTER TO DigiBOP



CNIC Number

CNIC Number

CNIC Number

Debit Card Number

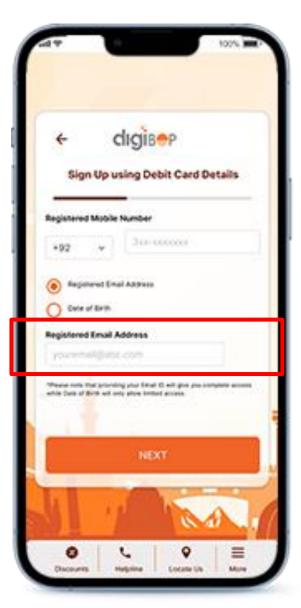
Debit Card Number

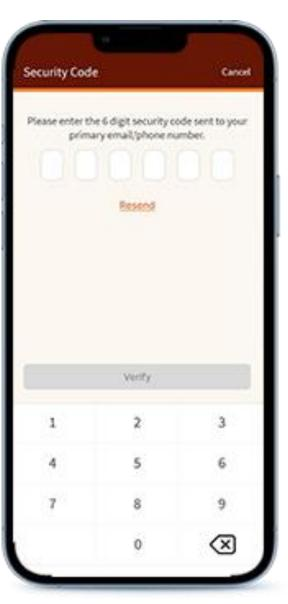
Debit Card Pin

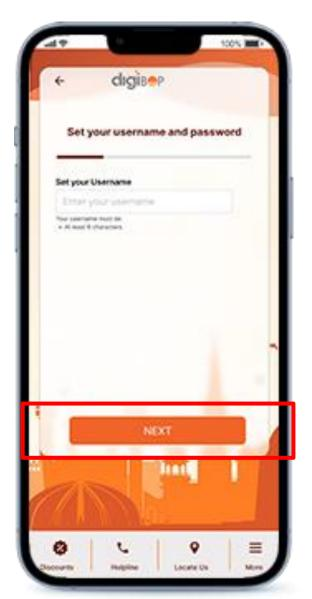
COUL

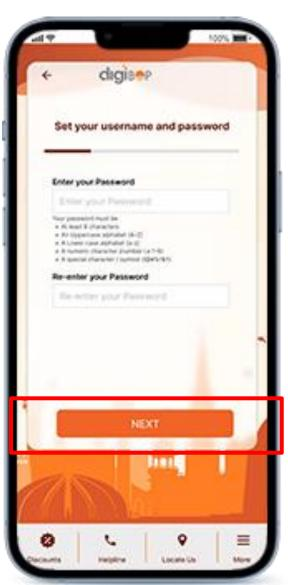
(nor 4 anyl Con Carl PN

NEXT









Click on SIGN UP button

Enter CNIC/ATM No / PIN

Enter Registered Mobile No/ Email id

Enter OTP to verify


Set Username

Create your password

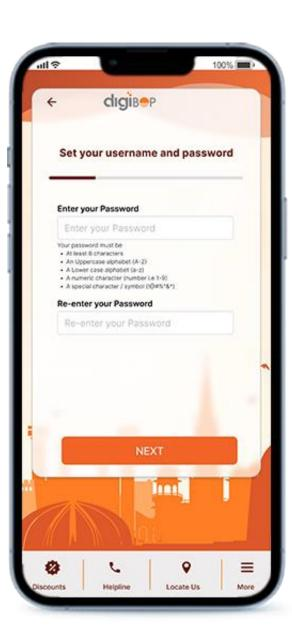
- If your email id, mobile number is not updated in bank records, please visit branch to get your details updated in bank records. Email is **mandatory** to sign up on **digiBOP**
- If your debit card is not active or blocked? Visit branch or call helpline (042-111-267-200) to get your card activated.



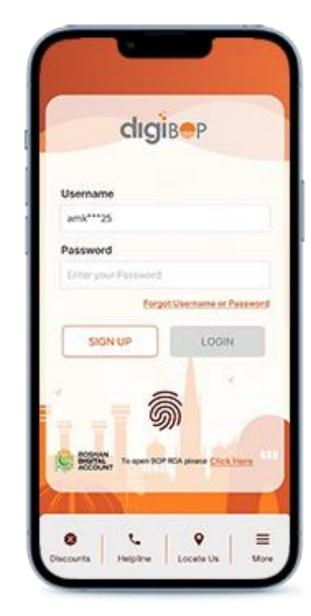
MIGRATE- BOP MOBILE BANKING USER



Enter username/password of BOP MB



Reset Password



Login to DigiBOP with username and new password

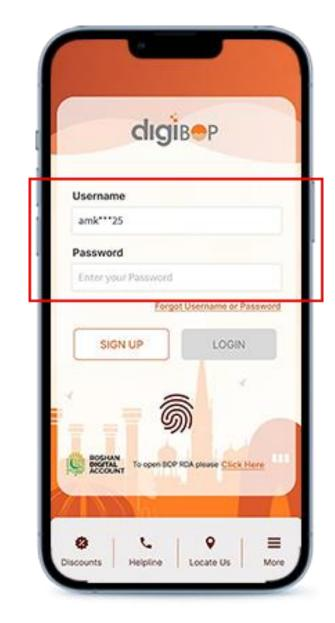
- Do you remember your BOP MB username & password? If not, then please reset it by clicking "forgot username or password" in BOP mobile banking app.
- With migrating from existing mobile app, your payees and billers will be automatically visible in digiBOP Mobile app.



LOGIN- INTERNET BANKING USER





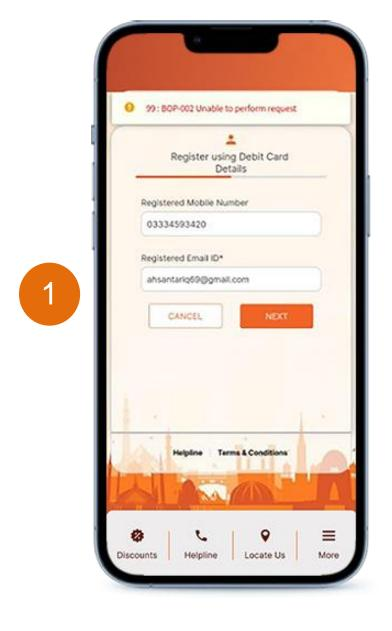


Enter username/password of DigiBOP IB & Tap **LOGIN**

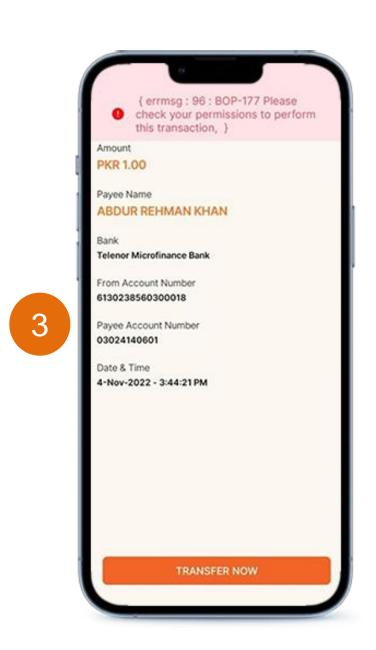
- You will receive OTP on every login at your registered mobile number/email id from "8267"
- Incase you do not remember your password, click on "forgot username or Password" link to reset



COMMON ERRORS FACED





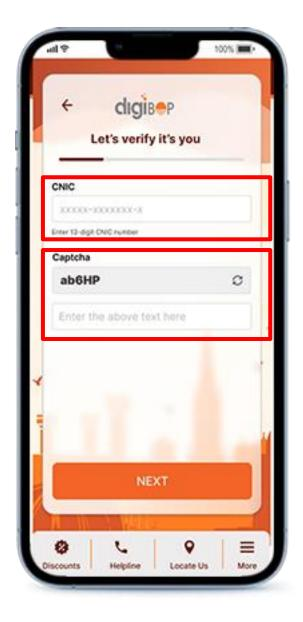


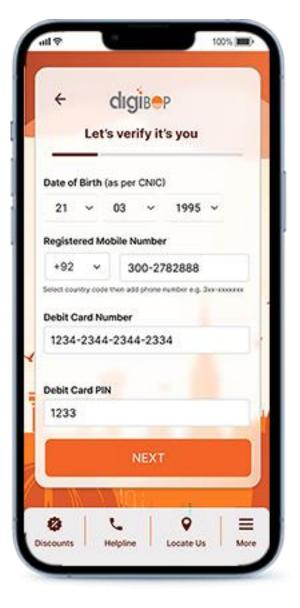
- 1. This means your email/mobile number is not updated in bank records. Please visit branch to get your details updated in bank records
- 2. you are already registered on DigiBOP and doesn't remember your credentials. Kindly proceed with forgot password option to reset your password and login.
- 3. Please call helpline 111-267-200 to give you permissions to make transactions on DigiBOP Mobile App

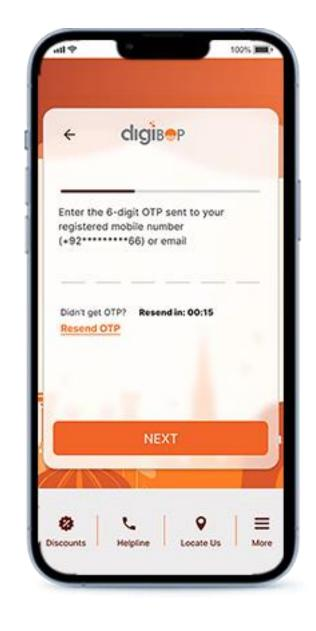


FORGOT PASSWORD









Tap on forgot password

Enter CNIC and Captcha

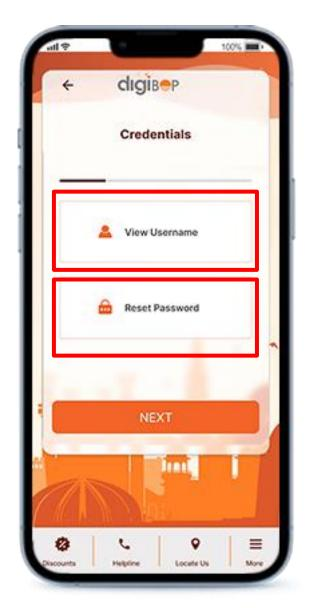
Enter details

Enter OTP

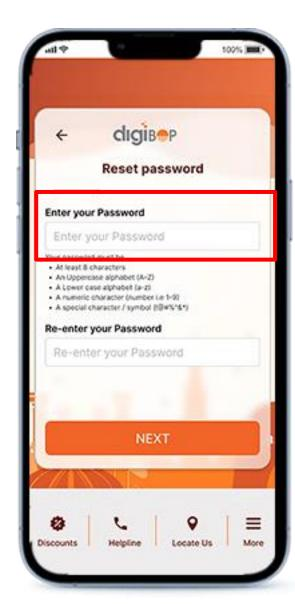
- Email id is not mandatory to reset password
- Do not give your personal details to anyone



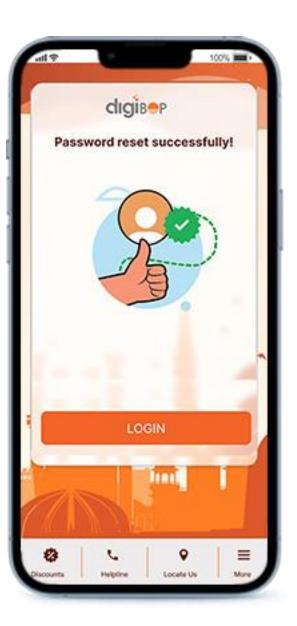
FORGOT PASSWORD



View username / Reset password



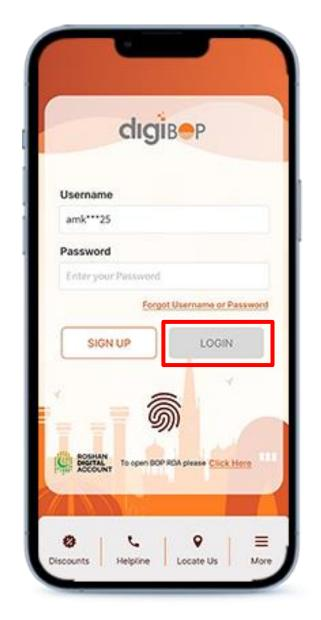
Enter your password and Re-enter your password



- Email id is not mandatory to reset password
- Do not give your personal details to anyone



DASHBOARD



Enter Username/password to LOGIN





View Dashboard

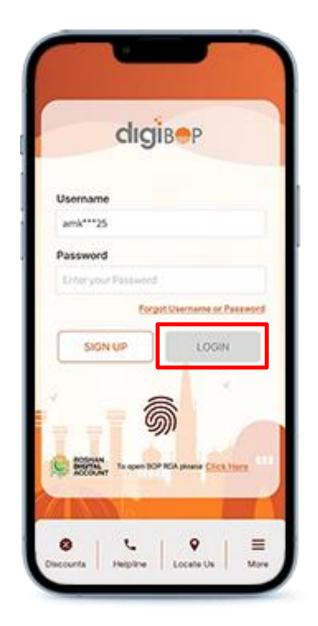
FEATURES

- Account information
- Balance (concealable)
- Account Number/ IBAN
- Branch Details
- Number of Accounts
- Gateway to all features in App.

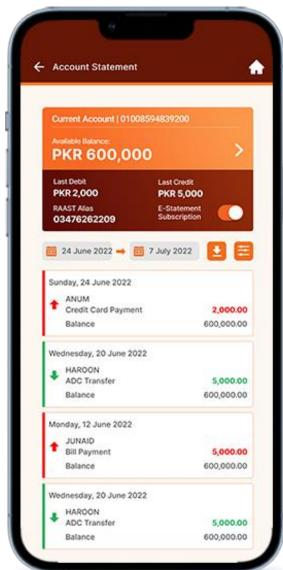
- OTP is sent to registered email id and password for every login
- Do not give your personal details to anyone



ACCOUNTS SECTION







FEATURES

- Account Balance
- Account Statement
- Credit/ Debit Transactions
- E- Statements

Click on Accounts Icon

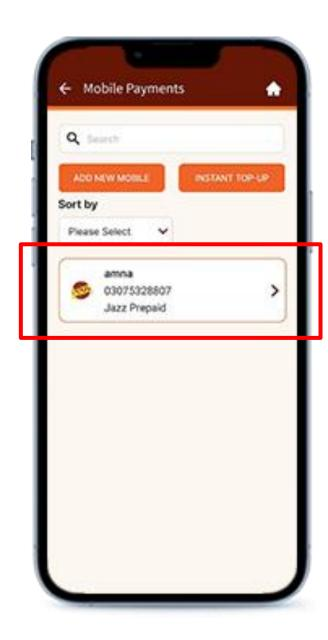
Select dates to view account statement

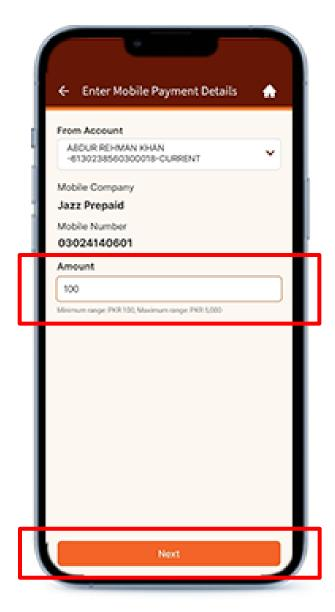
- How to enable E-Statement (Toggle ON/OFF)
- Account Statement

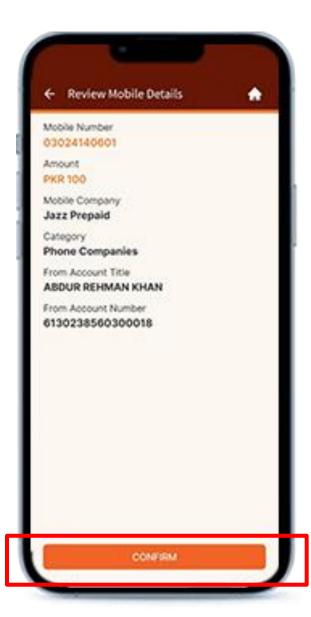


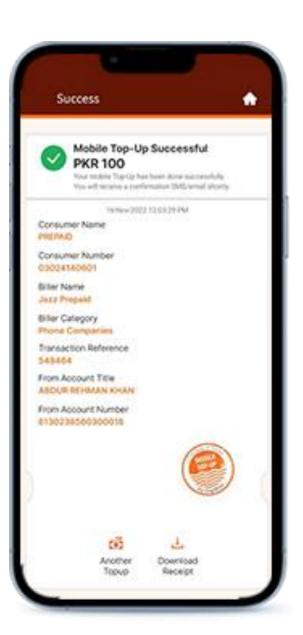
MOBILE PAYMENTS











Tap on Mobile Payments Icon

Tap on added payee to initiate payment

Enter Amount

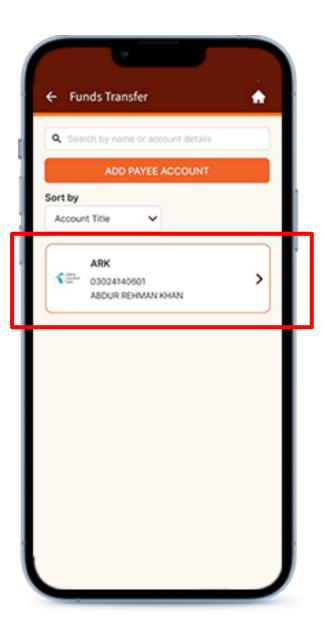
Review Details & Tap Confirm

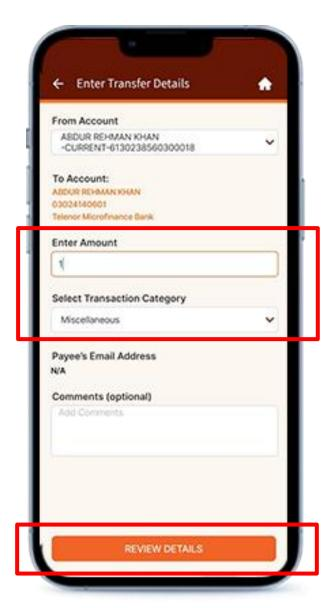
- User can also use instant payment option to send recharge on any number
- To Add Payee, click on **Add New Mobile** Button on the top



FUNDS TRANSFER











Tap on Mobile Payments Icon

Tap on added payee to transfer funds

Enter Amount

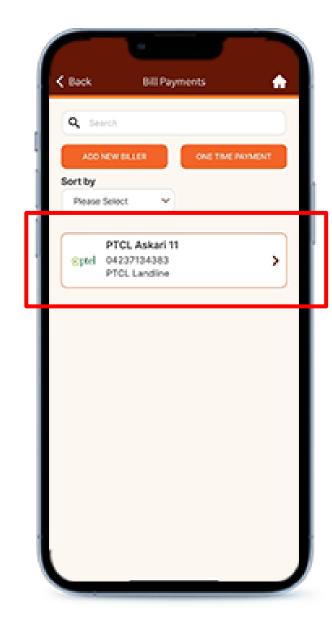
Review Details & Tap Confirm

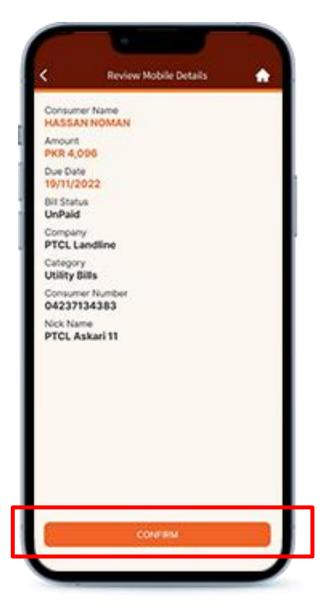
- User can transfer funds to BOP account and to any other bank account as well.
- To add payee, tap on add payee account button



BILL PAYMENTS









Tap on Bill Payments Icon

Tap on added Biller to Pay bill

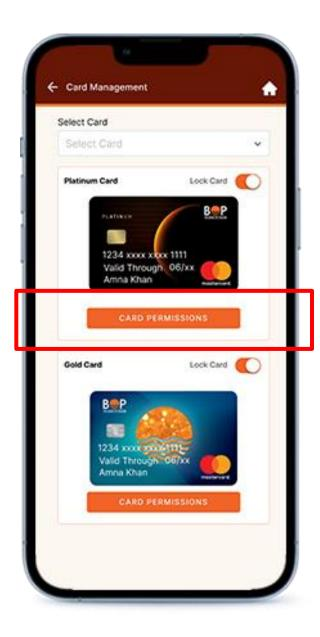
Review Details

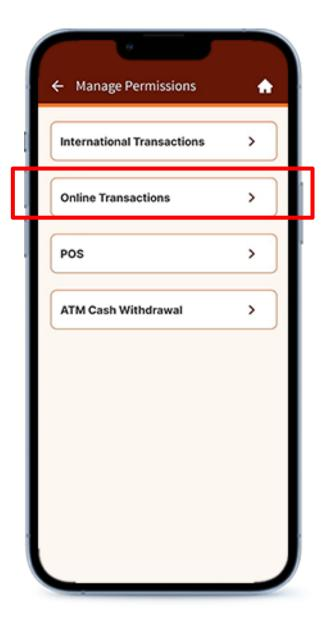
- User can pay utility bills and other bills as well via 1-BILL
- To add biller, tap on add new bill biller button

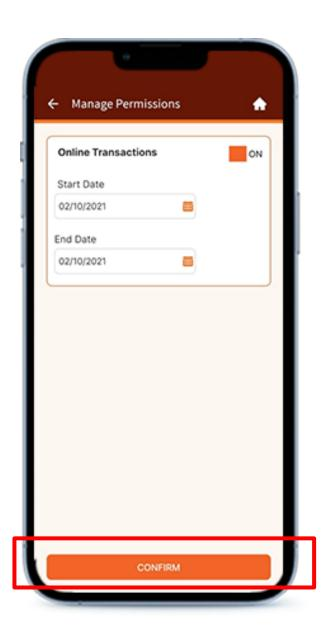


CARD MANAGEMENT









Tap on Cards Icon

Tap on Permissions
Button

Select Item

Tap CONFIRM

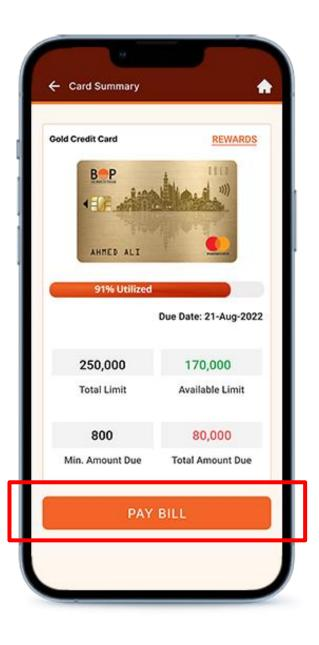
Note

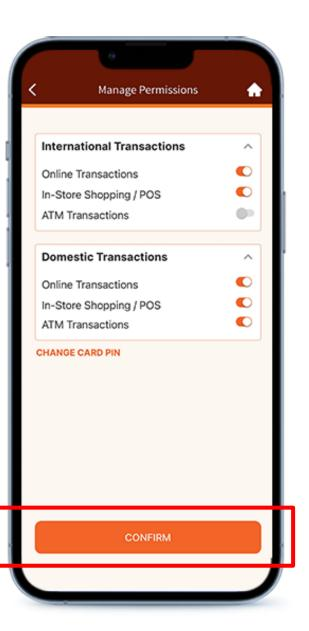
• User can manage their debit/ credit card from Mobile app



CARD MANAGEMENT (Credit Card)







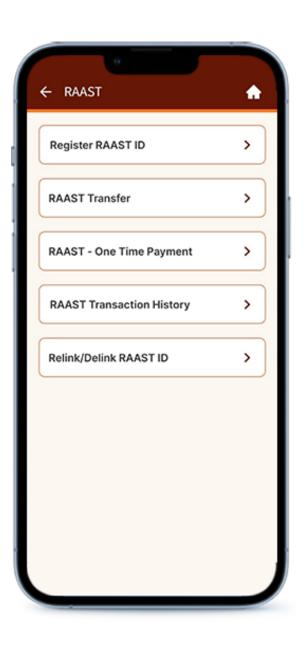
- User can pay credit card bills via Mobile App
- Manage permission via International and Domestic Transactions




RAAST



Select Settings from side menu



Select RAAST Service

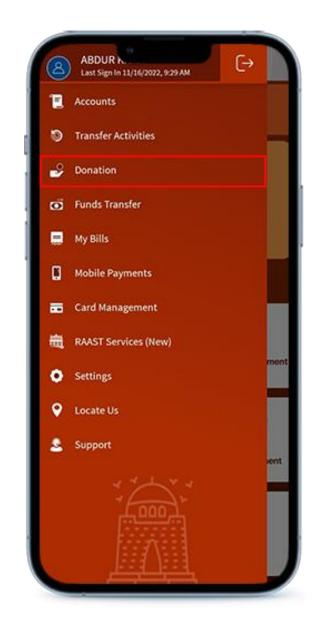


Register for RAAST ID

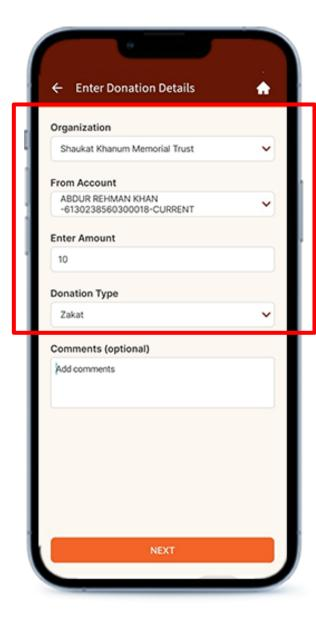
- User can register RAAST via DigiBOP.
- User can also relink/delink his RAAST id from DigiBOP



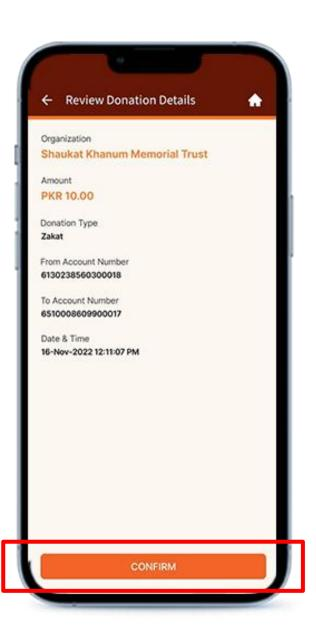
DONATION PAYMENTS



Select Donation from side menu



Select Company & Enter Amount



Tap CONFIRM button




Note

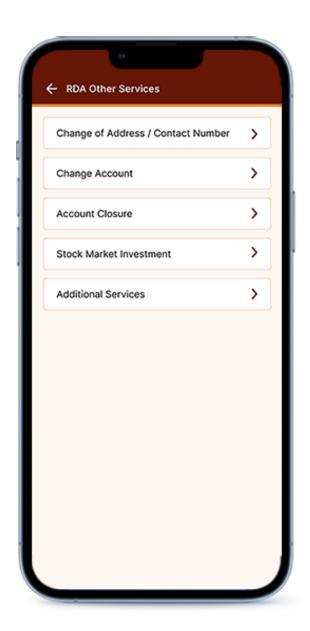
• User can send zakat or Sadqa to available donation partners of BOP via DigiBOP



ROSHAN DIGITAL ACCOUNT SERVICES





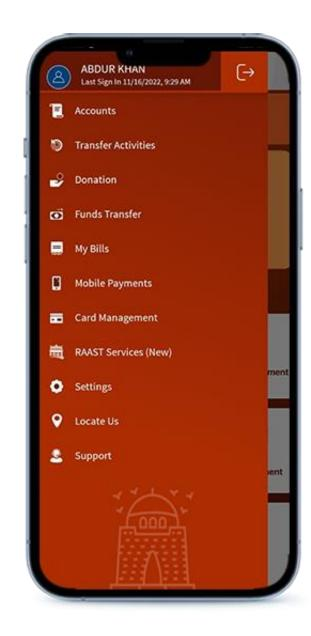


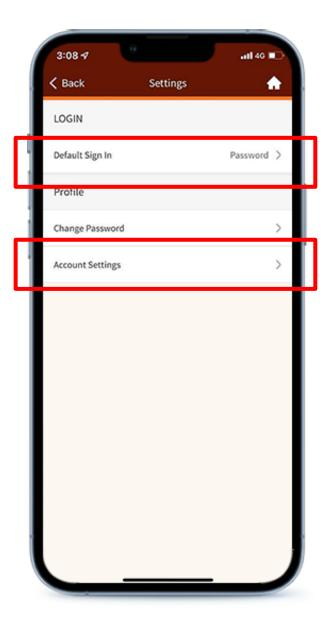
Note

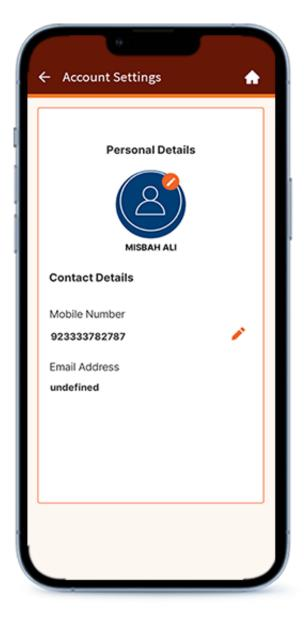
• Select the required Roshan Digital Account Services.

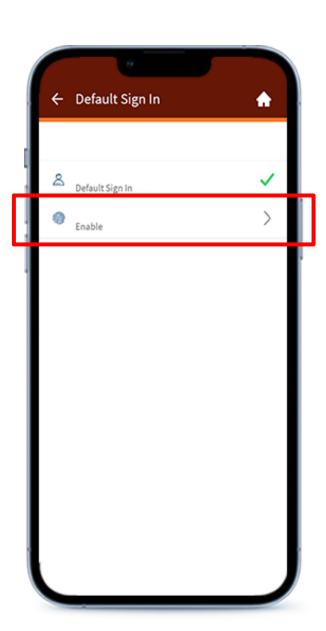


ENABLE FINGER PRINT/FACE ID









Select **Settings** from side menu

Select setting you want to change

Edit Mobile Number

Select Finger Print login as Default Login Options

Note

• User can manage their settings: Update Mobile Number, Enable Finger print/face id login, and change password as well





Unable to login with existing credentials

If you face an issue "error communicating provider" or "Connection Error" then please try again in 1-2 hours as service is temporarily unavailable and will be back soon.

If error displayed is "invalid username/password", this means that you are already registered on digiBOP and entering incorrect credentials. Reset your password by clicking Forgot username & password.

Unable to reset their passwords

Please follow below steps:

- Enter mobile number which is registered in bank records
- Follow guidelines mentioned on screen while resetting password
- Password should contain at-least 1 Upper case, 1 lower case, 1 number and 1 special character like @,!
- Please note that old mobile app (BOP Mobile Banking) passwords cannot be reset on DigiBOP.

Transaction not happening Error

Please contact call center Helpline 111-267-200 to lock complain.

Unable to sign up for new user

If error displayed is "unable to perform please get your email and mobile number updated in banking system by visiting branch or calling a helpline.

Please raise your complaint on call center with this issue resolution

Accounts are not unlocking automatically

Unlock the account of user on request. Please contact BOP Helpline 111-267-200 to unlock your account

Email id in Signup

Email is mandatory in debit card based sign up. However, If you are migrating from BOP mobile app then email is not required. If your email is not added in bank records then please visit branch or call helpline to get the email updated.

THANK YOU